# **GENERAL PURPOSE UALUES**



## Series 15 >> Model 155

#### 3-Way Directional Control Valve

The little black box — magnetic components encased in epoxy for durability and reliability. Interior parts are stainless steel and anodized aluminum. The valves may be used with air, inert gas and liquid media at pressures from vacuum to 300 psi AC, 200 psi DC — depending upon orifice size and configuration. For those who require extra heat resistance and media compatibility, FKM and other elastomers are available.

- Small, lightweight and economical.
- Operating pressures from vacuum to 300 psi AC, 200 psi DC.
- Quality design and construction.

#### **OPERATING CONDITIONS**

**Media:** Air, water, and other fluids compatible with standard Buna seals. Hot water, steam, gasoline, and many oils require special seal materials. (Series 15 pressure ratings may change due to the viscosity of the liquid.)\*

**Valve Temperature Range:** Standard Valves -  $0^{\circ}F$  (-18°C) to  $104^{\circ}F$  (40°C) ambient;  $0^{\circ}F$  (-18°C) to 150°F (65°C) media. Optional Valves - can tolerate much higher or much lower ambient and media temperatures.\*

Maximum Operating Pressure Differentials: See table on proceeding page.

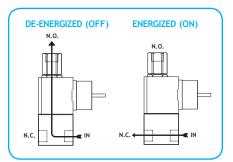
Burst Pressure: 5,000 PSI Leakage: Bubble tight for standard valves. Vacuum: To 5 Microns\*

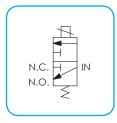
### **ELECTRICAL CHARACTERISTICS**

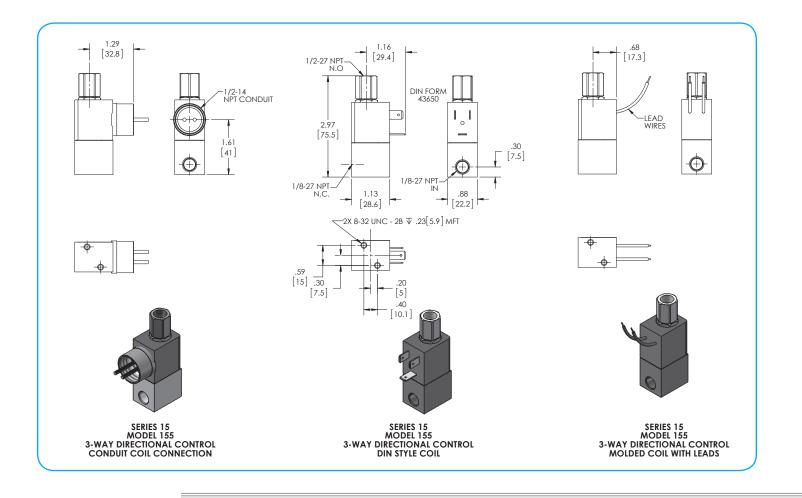
Coil Voltage: 4.8 to 277V AC 60 HZ. and 4.4 to 255V AC 50 HZ. – 3.0 to 180V DC Nominal Power: AC – 8.5 Watts, DC – 10.5 Watts Coil Construction: Molded Class F. (155 C°) Typical Response Time on Air: 4 - 16 Milliseconds Operating Speed: Up to 600 CPM Duty Cycle: Continuous

### **MECHANICAL CHARACTERISTICS**

Body: Anodized Aluminum (Std.)
Internal Components: Stainless Steel
Elastomers: Nitrile (Buna) (Std.). Many other elastomers available.\*
Orifice Diameter: See table on proceeding page.
Porting: 1/8" NPT (Std.)
Housing: Leadwires, 1/2" NPT Conduit and DIN Style Connector.
Listings: Most valves are UL and CSA listed.\*
Life Expectancy: Millions of cycles, depending on application, lubrication, etc.
Valve Weight: 0.27 lb to 0.30 lb depending on model and housing style.
Repair Packs: See table on proceeding page.
Options: Round Brass or Stainless Steel Body, Stackable Construction, Alternate Elastomers and Magnetic Latching Coil.\*
\* Consult representative or factory for options and specifications.







#### **VALVE SPECIFICATIONS**

	OPER.	001510		<u> </u>				
PRESS. DIFF.		ORIFICE SIZE		CV FACTOR		VALVE NUMBER		
AC	DC	N.C.	N.O.	N.C.	N.O.	LEAD WIRE	DIN STYLE	CONDUIT HOUSING
300	200	1/32	1/32	.022	.020	155GG2XGM	155GG2XEM	155GG2XCM
200	150	3/64	3/64	.055	.048	155HH2XGM	155HH2XEM	155HH2XCM
100	75	1/16	1/16	.075	.075	155JJ2XGM	155JJ2XEM	155JJ2XCM
75	40	3/32	1/16	.130	.075	155KJ2XGM	155KJ2XEM	155KJ2XCM
75	40	3/32	3/32	.130	.130	155KK2XGM	155KK2XEM	155KK2XCM

WHEN ORDERING VALVES OR REPAIR PACKS ADD VOLTAGE AND FREQUENCY TO COMPLETE VALVE NUMBER. EXAMPLES: VALVE (155HH2XGM-120/60) REPAIR PACK (K155HX-AC).